
ACCELERATES A PATH TO A HYPER-CONNECTED WORLD

DIGITAL TRANSFORMATION IS NETWORK CENTRIC

The WiFi network is a foundational component of digital transformation







uses **6.7 GB** of data per hour completed

80% of **customer** interactions will be

by AI

in 2022

cloud revenue by 2020

IMPACT ALL ORGANIZATIONS INCLUDING THE FOLLOWING:

DIGITAL TRANSFORMATION WILL







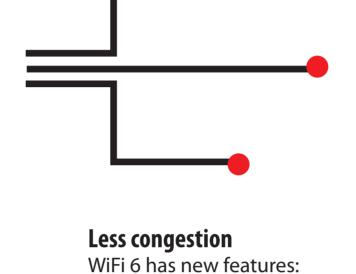
WIFI 6 WAS DESIGNED FOR THE DEMANDS OF DIGITAL TRANSFORMATION



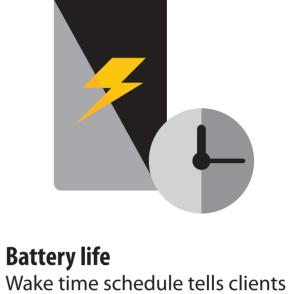
Speed

data rate of 9.6 Gbps

WiFi 6 has a maximum



OFDMA and 1024-QAM



when to sleep and wake up

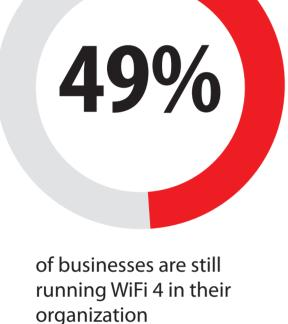
WiFi 6 is the first wireless standard that will enable businesses


to shift to an all-wireless workplace where all devices and applications connect via WiFi.

IS WIFI 6 RIGHT FOR YOUR BUSINESS?

The following companies should deploy WiFi 6 right away: **Currently running WiFi 4 Trailblazing businesses Using high-bandwidth**







loyalties because of a

single poor experience

and immersive applications



Huawei offers a complete WiFi 6 solution

HUAWEI IS A WIFI 6 LEADER



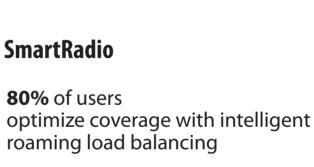
Telemetry

Closed loop

CONTROLLER

First commercially available

WiFi 6 product



30% increase in AP capacity from DFA 15% improved voice and

video performance from intelligent EDCA

Intelligent 0&M Campus Insight*

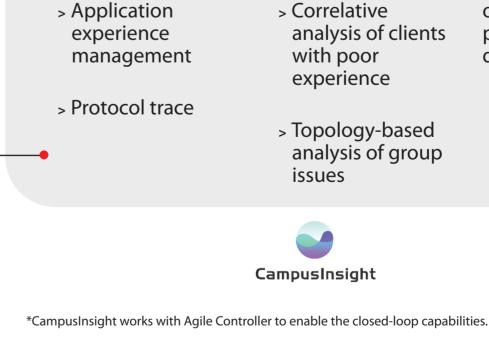
cause of problems and fixes them within minutes.

Huawei also offers a tool called CampusInsight that

manages wireless and wired networks. It isolates the root

CAMPUSINSIGHT

CAMPUSINSIGHT Root cause Experience visualization identification and evaluation



> Wired and wireless


issue analytics

> Correlative analysis of clients with poor experience > Topology-based

issues

> Client access

protocol tracing



analysis of group



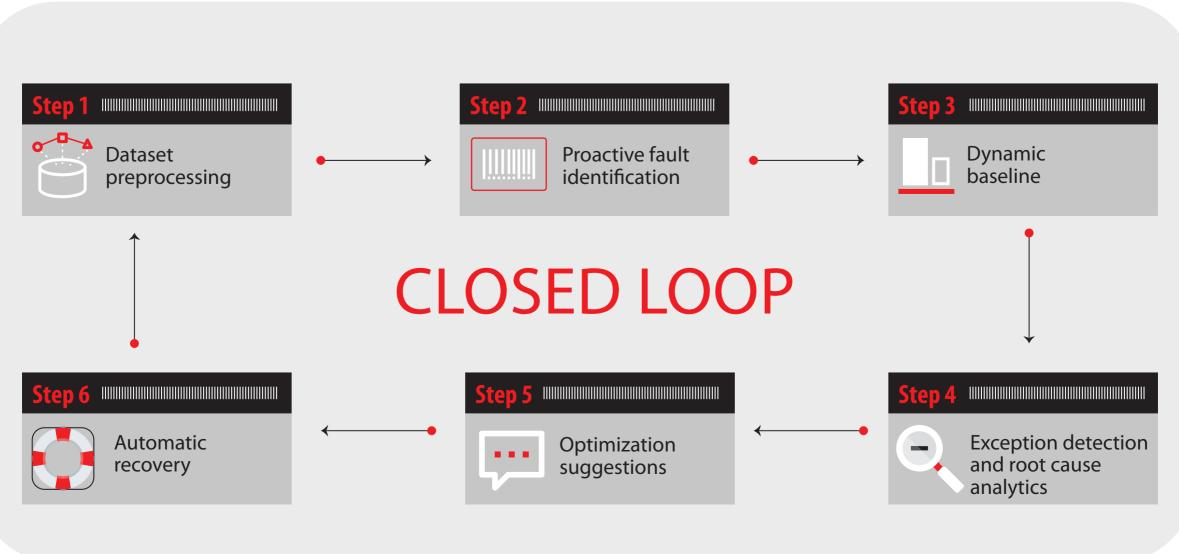
Closed loop

> Works with

optimization

the controller





HOW CAMPUSINSIGHT WORKS

